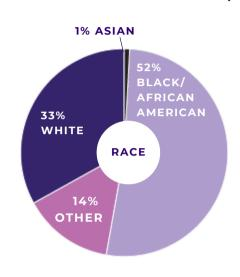
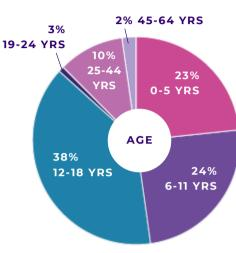


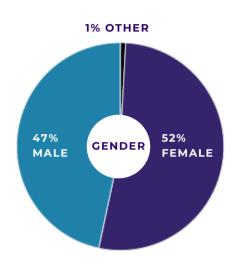


## QUARTERLY OUTCOMES REPORT: APR-JUN FY22-23

## **DEMOGRAPHICS - 1,586 TOTAL SERVED**







### **COMMUNITIES SERVED**





**SOUTH CAROLINA** 



### **EARLY CHILDHOOD**

Child Development Center Child First Early Childhood Mental Health

### **FAMILY STABILITY**

Homeless Services
Family Education
Parent Peer Support
Foster Care
Life Navigation for Youth
Treatment Foster Care

### **MENTAL HEALTH**

Crisis Stabilization Program

Family Centered Treatment

Intensive In-Home

Multisystemic Therapy

Outpatient / School-Based Therapy

Residential Treatment Programs

Wraparound











# QUARTERLY OUTCOMES REPORT: APR-JUN FY22-23

## **AGENCY-WIDE OUTCOMES**

	97%	CLIENT SATISFACTION RATING
<b>2</b>	88%	OF CLIENTS ACHIEVED MENTAL HEALTH GAINS
6	92%	OF CLIENTS ACHIEVED WHOLE HEALTH GAINS

## **FAMILY CENTERED TREATMENT (FCT)**



100%

OF YOUTH DO NOT NEED A HIGHER LEVEL OF CARE



90%

OF FAMILIES COMPLETING TREATMENT MAINTAIN, OR ARE REUNIFIED TO FAMILY PLACEMENT



88%

OF FAMILIES REPORT IMPROVEMENT

### **FOSTER CARE**



99%

FOSTER PARENT SATISFACTION



90%

FOSTER HOME SATISFACTION (YOUTH)



96%

PLACEMENT STABILITY
(2 OR FEWER PLACEMENTS)

### **ADDITIONAL RESULTS**



100%

FRIENDS OF THE CHILDREN ROAD MAP GOALS MET IN Q4



86%

MENTAL HEALTH
GAINS IN RESIDENTIAL
PROGRAMS





