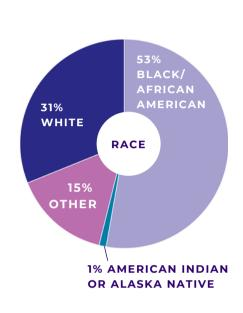
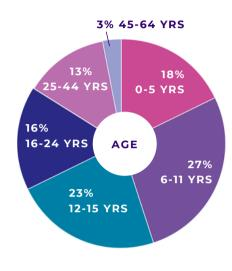


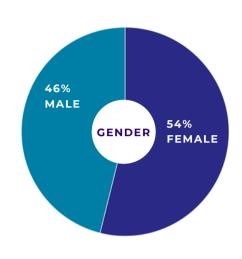


QUARTERLY OUTCOMES REPORT: **APRIL-JUNE FY21-22**

DEMOGRAPHICS - 1,649 TOTAL SERVED



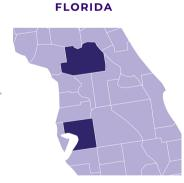




COMMUNITIES SERVED







EARLY CHILDHOOD

Child Development Center **Behavior Intervention Services** Early Childhood Mental Health

FAMILY STABILITY

Homeless Services **Family Education** Parent Peer Support Foster Care Life Navigation for Youth Treatment Foster Care

MENTAL HEALTH

Crisis Stabilization Program **Family Centered Treatment** Intensive In-Home **Multi-Systemic Therapy** Outpatient / School-Based Therap **Psychiatric Residential Treatment** Wraparound











QUARTERLY OUTCOMES REPORT: **APRIL-JUNE FY21-22**

HIGHLIGHTS - HIGH FIDELITY WRAPAROUND



OF FAMILIES RECEIVING WRAP SERVICES WERE SATISFIED WITH SUPPORTS DURING CHILD & FAMILY TEAM MEETINGS



OF FAMILIES RECEIVING **WRAP SERVICES** SHOWED IMPROVEMENT **IN FAMILY ASSETS**



OF YOUTH SERVED IN JUNE WITH WRAP SERVICES WERE **NOT DISCHARGED TO A** HIGHER LEVEL OF CARE

THOMPSON CHILD DEVELOPMENT CENTER



CLIENT SATISFACTION RATING



CHILDREN MET/EXCEEDED **DEVELOPMENTAL EXPECTATIONS**

INTERMEDIATE OUTCOMES

	96%	CLIENT SATISFACTION RATING	
2 -	77 %	OF CLIENTS ACHIEVED MENTAL HEALTH GAINS	
Ä	95%	PLACEMENT STABILITY FOR YOUTH IN FOSTER CARE PROGRAM	

ADDITIONAL RESULTS



OF ROADMAP GOALS MET BY FRIENDS OF THE CHILDREN YOUTH



100%

FAMILY EDUCATION FUNCTIONING GAINS (TRIPLE P)







